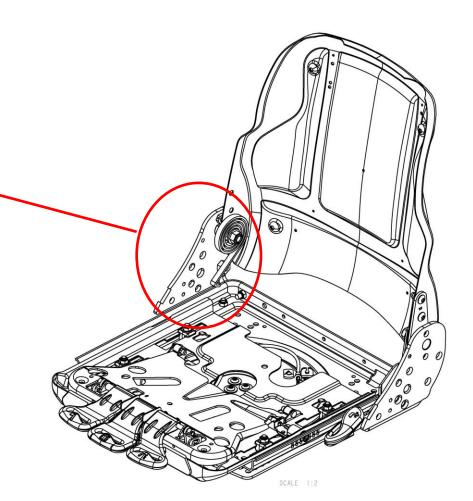


## COMMAND ARM ATTACHMENT

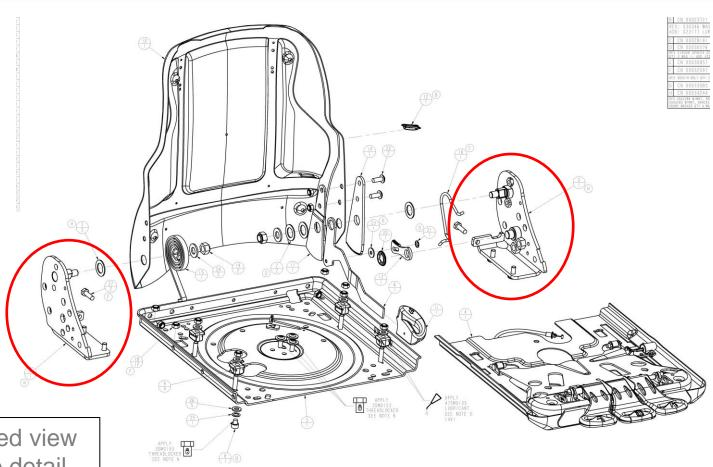


- Seat top structure includes load bearing side brackets on LH & RH sides
- RH armrest can be removed to enable access to hole mounting positions within bracket
- Direct attachment of consoles/ armrest is possible



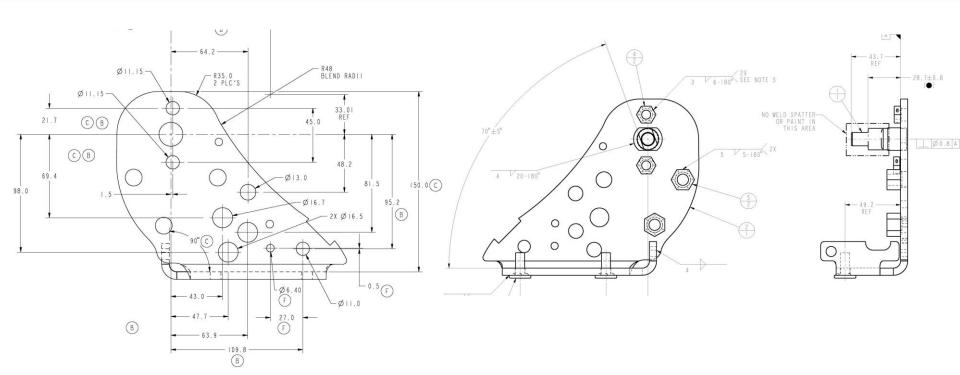






 This exploded view shows more detail of the LH and RH brackets





- This view shows dimensions and locations for all mounting points.
- This design allows for a number of OEM armrest attachments with Case, NH and CLAAS.
- It should be possible to fit other OEM command arms to this but Sears does not currently have this information.